Hygiene Baselines pre-COVID-19

www.washdata.org

NO DATA

WHO European Region

We do not know how many people in the WHO European Region do not have a handwashing facility with soap and water on premises

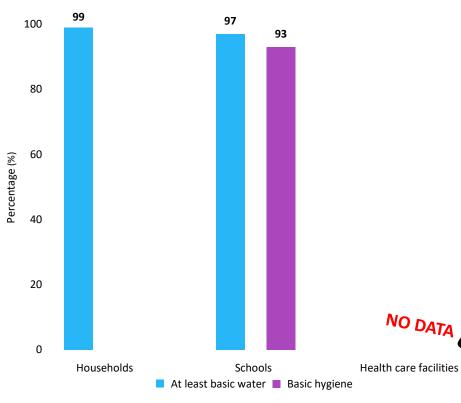
Almost 1 in ten schools in the WHO European Region does not have handwashing facilities with soap and water available to students

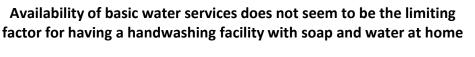
We do not know the proportion of health care facilities in the WHO European Region that have functional hand hygiene facilities with soap and water or hand sanitizer

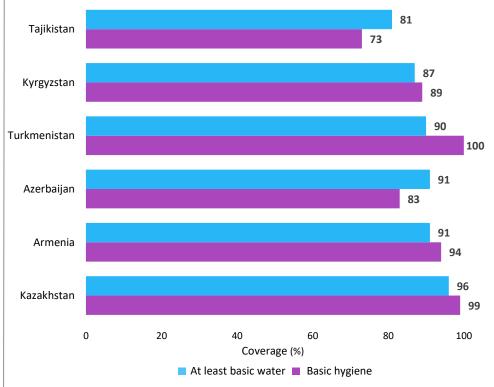
- Frequent and proper hand hygiene is one of the most important measures that can be used to prevent infection with the COVID-19 virus
- There are two main routes of transmission of the COVID-19 virus: respiratory and poor hygiene
- The COVID-19 virus has not been detected in drinking-water supplies, and based on current evidence, the risk to water supplies is low
- Currently, there is no evidence about the survival of the COVID-19 virus in drinking-water or sewage
- Conventional, centralized water treatment methods that use filtration and disinfection should inactivate the COVID-19 virus

Source: Water, sanitation, hygiene, and waste management for the COVID-19 virus – Interim Guidance 23 April 2020, WHO and UNICEF

In the European Region major data gaps on handwashing with soap and water indicate the need to improve national monitoring and actions







Access to basic water and hygiene services in the European Region, 2017 (households), 2016 (Schools) Access to at least basic water services and hygiene services at home for countries with available nationally representative data, European Region, 2017.

SDG standards for basic WASH services at households, schools and health care facilities

	Water	Sanitation	Hygiene	۱ ۱	Waste Management	Environmental Cleaning				
Home	Drinking water from an improved source ¹ , provided collection time is not more than 30 minutes for a roundtrip including queuing	Use of improved facilities ² which are not shared with other households	Availability of a handwashing facility on premises with soap and water		"SDG 6.1 and 6.2 on water, sanitation and hygiene call for the provision of WASH					
Schools	Drinking water from an improved source is available at the school	Improved facilities, which are single-sex and usable at the school	Handwashing facilities at school, which have water and soap available		Services to School. Facili					
Health Facilities	Water is available from an improved source on the premises.	Improved sanitation facilities are usable with at least one toilet dedicated for staff, at least one sex-separated toilet with menstrual hygiene facilities, and at least one toilet accessible for people with limited mobility	Functional hand hygiene facilities (with water and soap and/or alcohol-based hand rub) are available at points of care, and within 5 metres of toilets.	leas [:] infe	te is safely segregated into at t three bins, and sharps and ctious waste are treated and osed of safely	Basic protocols for cleaning are available, and staff with cleaning responsibilities have all received training				

¹ Improved water sources are those which by nature of their design and construction have the potential to deliver safe water. These include piped water, boreholes or tube wells, protected dug wells, protected springs, rainwater and, packaged or delivered water. ² Improved sanitation facilities are those designed to hygienically separate human excreta from human contact. These include wet sanitation technologies – such as flush and pour flush toilets connecting to sewers, septic tanks or pit latrines – and dry sanitation technologies – such as dry pit latrines with slabs, and composting toilets.



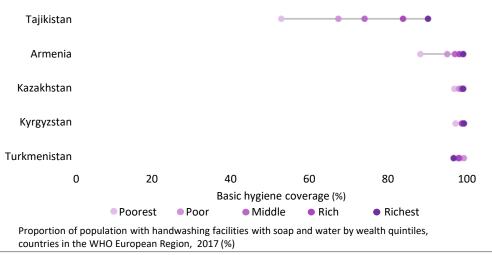
Source: WHO/UNICEF Joint Monitoring Programme for Water Supply, Sanitation and Hygiene (JMP)



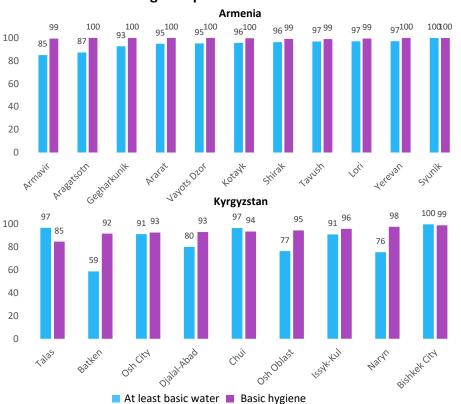
Hygiene Baselines pre-COVID-19

Household and population data

Disparities still exist between the poorest and richest in the availability of handwashing facilities at home

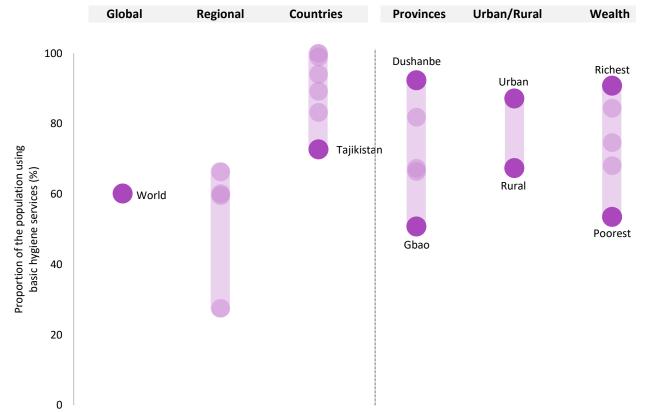


Subnational data indicate that use of handwashing facilities with soap and water is high despite the lack of basic water services

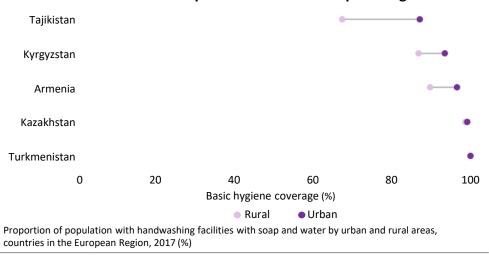


Basic water and basic sanitation at household level (%), sub-national regions of Armenia and Kyrgyzstan Source: Armenia DHS 2016 and Kyrgyzstan MICS 2014

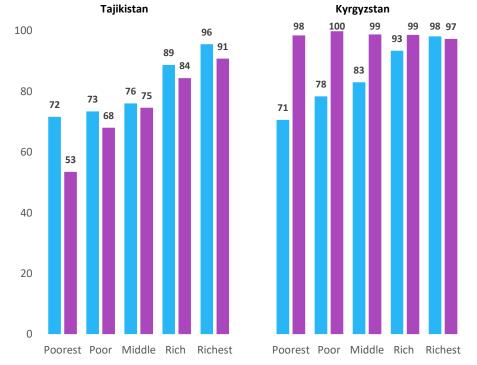
Large disparities in basic hand washing facilities with soap and water exist within Tajikistan and within the WHO European Region



Urban-rural disparities in handwashing facilities with soap and water still exist in parts of the WHO European Region



Kyrgyzstan data show the use of handwashing facilities with soap and water by all wealth quintiles even in the absence of a basic water service



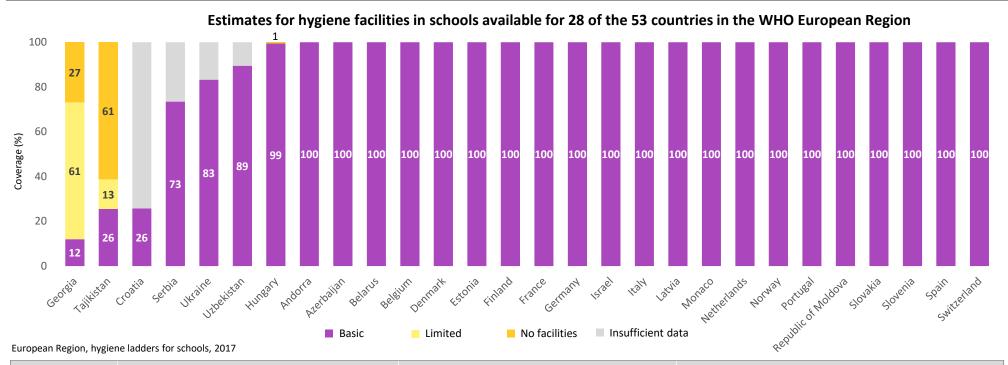
At least basic water Basic hygiene at household level, wealth quintiles, Kyrgyzstan and Tajikistan Source: Kyrgyzstan MICS 2014 and Tajikistan DHS 2017

Why are there no regional averages for the **European Region region?**

In order to calculate regional estimates for the population with basic hygiene services, the WHO/UNICEF JMP needs data that cover at least 50 per cent of the regional population (30 per cent for schools and health care facilities). Of the 53 countries in the European Region, the JMP only holds data for six countries on hygiene in households, 28 countries for schools and seven countries for health care facilities. Only the data on hygiene in schools meets the required population threshold. As a result the JMP is unable to calculate regional averages for basic hygiene in households or at health care facilities.

Population with basic hygiene facilities disaggregated by WHO regions, countries and Tajikistan, provinces, urban-rural & wealth quintiles, (%); Sources: JMP 2019 and Tajikistan DHS 2017

Hygiene Baselines pre-COVID-19 JMP Schools



European Region, hygiene ladders for schools, 2017

WHO UNICEF

	European Region, hygier	ne ladde	ers for	schoo	ols, 20:	17																			8	U.							
		Households											Schools									Health Care Facilities											
			N	ation	al		Rural		I	Urban	ı		Ν	lation	al	P	rimar	у	Se	conda	ary			Ν	latior	nal		Н	ospita	ls	Non	-Hosp	itals
Abdars 1 1 1 1 <th>Country</th> <th>Year</th> <th>3asic</th> <th>ut water or</th> <th></th> <th>aaic</th> <th>ut water</th> <th>Vo facility</th> <th>3asic</th> <th></th> <th>Vo facility</th> <th>Year</th> <th>3asic hygiene services</th> <th>imited hygiene services.</th> <th></th> <th>3asic hygiene services</th> <th>imited hygiene services</th> <th></th> <th>3asic hygiene services</th> <th>imited hygiene services</th> <th>Vo hygiene services</th> <th>Year</th> <th>3asic hygiene services</th> <th>imited hygiene services</th> <th></th> <th>dwashing facilities ıre</th> <th>dwashing</th> <th>3asic hygiene services</th> <th>imited hygiene services</th> <th></th> <th>3asic hygiene services</th> <th>imited hygiene services</th> <th>Vo hygiene services</th>	Country	Year	3asic	ut water or		aaic	ut water	Vo facility	3asic		Vo facility	Year	3asic hygiene services	imited hygiene services.		3asic hygiene services	imited hygiene services		3asic hygiene services	imited hygiene services	Vo hygiene services	Year	3asic hygiene services	imited hygiene services		dwashing facilities ıre	dwashing	3asic hygiene services	imited hygiene services		3asic hygiene services	imited hygiene services	Vo hygiene services
Andornia S. S. S. S. <th< th=""><th>Albania</th><th>-</th><th>-</th><th>-</th><th>-</th><th>-</th><th></th><th>-</th><th>-</th><th></th><th>-</th><th>-</th><th>-</th><th>-</th><th>-</th><th>-</th><th>-</th><th>-</th><th>-</th><th>-</th><th>-</th><th>2016</th><th></th><th></th><th>-</th><th>-</th><th>-</th><th>-</th><th>-</th><th>-</th><th>-</th><th>- </th><th>-</th></th<>	Albania	-	-	-	-	-		-	-		-	-	-	-	-	-	-	-	-	-	-	2016			-	-	-	-	-	-	-	-	-
Belami Belami Belami Belami Bota Bota Bota	Andorra Armenia	- 2017 -		- 1 -	5		1	10		1		-	-	-	-	-	-	0 - -	-	-	0 - -	2016 2016	69	-	-		69		- -			-	
Belg	Azerbaijan	2017	83	11	5	-	-	-	-	-	-	2016	100	0	1		0		100	0		2016	100	0	0	100	100	-	-	-	_	-	-
Boins Boins S S S S </td <td></td> <td></td> <td>-</td> <td>-</td> <td>-</td> <td>-</td> <td></td> <td>1</td> <td>-</td> <td></td> <td>- </td> <td>1</td> <td></td> <td></td> <td>1</td> <td></td> <td></td> <td></td> <td></td> <td></td> <td>1</td> <td>1</td> <td></td> <td></td> <td>-</td> <td>-</td> <td>-</td> <td>-</td> <td>-</td> <td>-</td> <td>-</td> <td>- </td> <td>-</td>			-	-	-	-		1	-		-	1			1						1	1			-	-	-	-	-	-	-	-	-
Display S S S S <td>-</td> <td></td> <td>-</td> <td>-</td> <td>-</td> <td>-</td> <td></td> <td></td> <td>-</td> <td></td> <td>-</td> <td>1</td> <td></td> <td>i</td> <td>i</td> <td></td> <td>1</td> <td></td> <td></td> <td></td> <td>0</td> <td>1</td> <td></td> <td></td> <td>-</td> <td>-</td> <td>-</td> <td>-</td> <td>-</td> <td>-</td> <td>-</td> <td>- </td> <td>-</td>	-		-	-	-	-			-		-	1		i	i		1				0	1			-	-	-	-	-	-	-	-	-
Canade S S S S <td></td> <td>i i</td> <td></td> <td></td> <td></td> <td>-</td> <td></td> <td></td> <td></td> <td></td> <td>ł</td> <td> -</td> <td></td> <td></td> <td></td> <td></td> <td></td> <td>-</td> <td></td> <td></td> <td>-</td> <td>1</td> <td></td> <td></td> <td>-</td> <td>-</td> <td></td> <td></td> <td>-</td> <td>-</td> <td>_</td> <td></td> <td></td>		i i				-					ł	-						-			-	1			-	-			-	-	_		
besc besc <td></td> <td>-</td> <td>2016</td> <td>26</td> <td>-</td> <td>-</td> <td>-</td> <td>-</td> <td>-</td> <td>-</td> <td>-</td> <td>-</td> <td>1</td> <td>-</td> <td>-</td> <td>-</td> <td>-</td> <td>-</td> <td>-</td> <td>-</td> <td>-</td> <td>-</td> <td> - </td> <td>- </td>		-	-	-	-	-	-	-	-	-	-	2016	26	-	-	-	-	-	-	-	-	1	-	-	-	-	-	-	-	-	-	-	-
beneric: s s s s	Cyprus	-	-	-	-	-	-	-	-	-	-	-	-	-	-	-	-	-	-	-	-	2016	-	-	-	-	-	-	-	-	-	-	-
Imaim Imaim<	· ·		-	-	-	-			-		-	-		-				-			-	1		i i	0	100	100	-	-	-	-	-	-
		1	-	-	-	-		1	-		-	i		i	i		i i				i	i			-	100	-	-	-	-	-	-	-
						-					ł	1			1										-	- 100	- 100	-	-	-	_		
Sermany S. S. S. S. <th< td=""><td></td><td>- </td><td>-</td><td>-</td><td>-</td><td>-</td><td>-</td><td>-</td><td>-</td><td>-</td><td>-</td><td>1</td><td></td><td></td><td>1</td><td></td><td></td><td></td><td></td><td></td><td></td><td></td><td>-</td><td>- </td><td>-</td><td>-</td><td>-</td><td>-</td><td>-</td><td>-</td><td>-</td><td> - </td><td>- </td></th<>		-	-	-	-	-	-	-	-	-	-	1			1								-	-	-	-	-	-	-	-	-	-	-
Creech S <td>Georgia</td> <td>-</td> <td>-</td> <td>-</td> <td>-</td> <td>-</td> <td>-</td> <td>- </td> <td>-</td> <td>-</td> <td>- </td> <td>2016</td> <td>12</td> <td>61</td> <td>1</td> <td></td> <td>100</td> <td>0</td> <td></td> <td>100</td> <td>0</td> <td>2016</td> <td>-</td> <td>-</td> <td>-</td> <td>-</td> <td>-</td> <td>-</td> <td>-</td> <td>-</td> <td>-</td> <td> - </td> <td>- </td>	Georgia	-	-	-	-	-	-	-	-	-	-	2016	12	61	1		100	0		100	0	2016	-	-	-	-	-	-	-	-	-	-	-
bungapy i i i		-	-	-	-	-		1			-	2016	100	0	0		0	0	100	0	0	1			-	-	-	-	-	-	-	-	-
beland is is< is is is <t< td=""><td></td><td></td><td>-</td><td>-</td><td></td><td>-</td><td></td><td>1</td><td></td><td></td><td>-</td><td>-</td><td>-</td><td>-</td><td>-</td><td></td><td>-</td><td>-</td><td></td><td>-</td><td>-</td><td>1</td><td></td><td></td><td>-</td><td>-</td><td></td><td>-</td><td>-</td><td>-</td><td>-</td><td> - </td><td>- </td></t<>			-	-		-		1			-	-	-	-	-		-	-		-	-	1			-	-		-	-	-	-	-	-
indicial indifia indicial indicial<		-	-	-	-	-			-		ł	2010	-	-	1		-	-	-	-	-				-	-		-	-	-	-		-
bit c		-	-	-	-	-	-	-	-	-	-	-	-	-	-	-	-	-	-	-	-	1	-	-	-	-	-	-	-	-	-	-	-
karses kars kars kars	Israel	-	-	-	-	-	-	-	-	-	-	2016	100	0	0	100	0	0	100	0	0	2016	-	-	-	-	-	-	-	-	-	-	-
virtual virtual <t< td=""><td></td><td>-</td><td>-</td><td>-</td><td>-</td><td>-</td><td></td><td></td><td></td><td></td><td>1</td><td>2016</td><td>100</td><td>0</td><td>0</td><td>100</td><td>0</td><td>0</td><td>100</td><td>0</td><td>0</td><td>1</td><td>-</td><td></td><td>-</td><td>-</td><td>-</td><td>-</td><td>-</td><td>-</td><td>-</td><td> - </td><td>- </td></t<>		-	-	-	-	-					1	2016	100	0	0	100	0	0	100	0	0	1	-		-	-	-	-	-	-	-	-	-
intraff in in< in in </td <td></td> <td>i i</td> <td></td> <td></td> <td></td> <td></td> <td></td> <td></td> <td></td> <td></td> <td></td> <td>2016</td> <td>-</td> <td>-</td> <td></td> <td></td> <td>-</td> <td>-</td> <td></td> <td>-</td> <td>-</td> <td>1</td> <td></td> <td></td> <td>-</td> <td>-</td> <td></td> <td></td> <td>-</td> <td>-</td> <td>-</td> <td></td> <td>-</td>		i i										2016	-	-			-	-		-	-	1			-	-			-	-	-		-
bit bit <td></td> <td>-</td> <td>-</td> <td>-</td> <td>-</td> <td>-</td> <td>i i</td> <td>i</td> <td>-</td> <td></td> <td>i</td> <td>1</td> <td></td> <td></td> <td></td> <td></td> <td></td> <td>0</td> <td></td> <td></td> <td>1</td> <td>1</td> <td></td> <td></td> <td>-</td> <td>-</td> <td>_</td> <td>-</td> <td>-</td> <td>_</td> <td>_</td> <td></td> <td>- </td>		-	-	-	-	-	i i	i	-		i	1						0			1	1			-	-	_	-	-	_	_		-
Matrix N N N N <td></td> <td> - </td> <td>-</td> <td>- </td> <td>-</td> <td>-</td> <td>-</td> <td>-</td> <td>-</td> <td>-</td> <td>- </td> <td>-</td> <td>-</td> <td>-</td> <td>i</td> <td></td> <td>-</td> <td>-</td> <td>-</td> <td>-</td> <td>-</td> <td>1</td> <td>-</td> <td>- </td> <td>-</td> <td>-</td> <td>100</td> <td>100</td> <td>0</td> <td>0</td> <td>99</td> <td> - </td> <td>- </td>		-	-	-	-	-	-	-	-	-	-	-	-	-	i		-	-	-	-	-	1	-	-	-	-	100	100	0	0	99	-	-
Montenegro i	-	-	-	-	-	-	-	-	-	-	-	-	-	-	-	-	-	-	-	-	-		-	-	-	-	-	-	-	-	-	-	-
Mondenegro i i i i		-	-	-	-	-			-		-	-	-					-	-		-	1	-		-	-	-	-	-	-	-	-	-
Netherlands i.e i.e i.e i.e			-	-	-	-			-		ł	i	- 100		i		-	- 0			i	1				1			-	-			-
North Macedonia i		-	-	-	-	-	-	-	-	-	-		100	0			0	0			-	1		-	-	-	-	-	-	-	-	-	-
Poland i <td>North Macedonia</td> <td>- </td> <td>-</td> <td>-</td> <td>-</td> <td>-</td> <td>- </td> <td>-</td> <td>-</td> <td>-</td> <td>- </td> <td>-</td> <td>-</td> <td>- </td> <td>-</td> <td></td> <td>-</td> <td>-</td> <td>-</td> <td>-</td> <td>- </td> <td>2016</td> <td>-</td> <td>- </td> <td>-</td> <td>- </td> <td>- </td> <td>-</td> <td>-</td> <td>-</td> <td>-</td> <td> - </td> <td>- </td>	North Macedonia	-	-	-	-	-	-	-	-	-	-	-	-	-	-		-	-	-	-	-	2016	-	-	-	-	-	-	-	-	-	-	-
Portugal - - - - - - - 2 1 - - - 2 1 - - 2 1 - - - - - - - - 2 1 2 1 2 1 2 1 2 1 2 1 2 1 2 1 1 1 1 </td <td></td> <td></td> <td>-</td> <td>-</td> <td>-</td> <td>-</td> <td>-</td> <td></td> <td>-</td> <td></td> <td>-</td> <td>2016</td> <td>100</td> <td>0</td> <td>0</td> <td></td> <td>0</td> <td>0</td> <td>100</td> <td>0</td> <td>0</td> <td>i</td> <td>-</td> <td>-</td> <td>-</td> <td>-</td> <td>-</td> <td>-</td> <td>-</td> <td>-</td> <td>-</td> <td> - </td> <td>- </td>			-	-	-	-	-		-		-	2016	100	0	0		0	0	100	0	0	i	-	-	-	-	-	-	-	-	-	-	-
Republic of Moldova i.a						-			-		-	2016	-	-	-		-	-	-	-	-	1			-	-			-	1	-		-
Romania r </td <td></td> <td>1</td> <td></td> <td>-</td> <td>-</td> <td>-</td> <td></td> <td></td> <td></td> <td></td> <td>ł</td> <td>1</td> <td></td> <td>i</td> <td>1</td> <td></td> <td>i i</td> <td></td> <td></td> <td></td> <td>1</td> <td>1</td> <td></td> <td></td> <td>-</td> <td>-</td> <td>-</td> <td>-</td> <td>-</td> <td>-</td> <td>-</td> <td></td> <td>-</td>		1		-	-	-					ł	1		i	1		i i				1	1			-	-	-	-	-	-	-		-
San Marino -		-	-	-	-	-	-	-	-	-	i i	-	-	-	-		-	-		-	-	i			-	-	-	-	-	-	-	-	-
Serbia		-	-	-	-	-	-	-	-	-	-	-	-	-	-	-	-	-	-	-	-	2016	-	-	-	-	-	-	-	-	-	-	-
Slovakia - - - - - - 2016 100 0 100 0 0 100 0			-	-	-	-	-		-		-	1		-	-		-	-	-	-	-	i		0	0	1	i i	100	0	0	100	0	0
Slovenia -<				-		-			-		ł	i		0	0		0	0		0	0	1				100	100						
Spain - - - - - - - 2016 100 0 <th0< td=""><td></td><td>1</td><td>-</td><td>-</td><td>-</td><td>-</td><td></td><td>1</td><td></td><td></td><td>ł</td><td>i</td><td></td><td>i</td><td>i</td><td></td><td>i i</td><td></td><td></td><td></td><td>i</td><td>1</td><td></td><td></td><td>-</td><td>-</td><td>-</td><td>-</td><td>-</td><td>-</td><td>-</td><td></td><td>-</td></th0<>		1	-	-	-	-		1			ł	i		i	i		i i				i	1			-	-	-	-	-	-	-		-
Switzerland - <th< td=""><td></td><td>-</td><td>-</td><td>-</td><td>-</td><td>-</td><td>-</td><td>-</td><td>-</td><td>-</td><td>-</td><td>1</td><td></td><td>i</td><td>i</td><td></td><td>i i</td><td></td><td></td><td></td><td>1</td><td>i</td><td>-</td><td>-</td><td>-</td><td>-</td><td>-</td><td>-</td><td>-</td><td>-</td><td>-</td><td> - </td><td>- </td></th<>		-	-	-	-	-	-	-	-	-	-	1		i	i		i i				1	i	-	-	-	-	-	-	-	-	-	-	-
Tajikistan 2017 73 23 5 67 27 6 87 11 2 2016 2 1 2 2016 2 1 2 2016 2 1 2 2016 2 1 2 2016 1 2 2016 1 2 2016 1 2 2016 1 2 2 1 2 2 1 2 2 1 2 2 1 2 2 1 2 2 1 2 2 1 2 2 1 2 2 1 2 2 1 2 2 1 2 2 1 2 2 1 2 2 1 2 2 1 2 2 1 2	Sweden	-	-	-	-	-	-	-	-	-	-	1	-			-			-		-	i	-	-	-	-	-	-	-	-	-	-	-
Turkey - <td></td> <td>-</td> <td>-</td> <td>-</td> <td>-</td> <td>-</td> <td>-</td> <td></td> <td></td> <td></td> <td></td> <td>i</td> <td></td> <td>i</td> <td>i</td> <td></td> <td>0</td> <td>0</td> <td>100</td> <td>0</td> <td>0</td> <td>i</td> <td></td> <td></td> <td>-</td> <td>-</td> <td>-</td> <td>-</td> <td>-</td> <td>-</td> <td>-</td> <td> - </td> <td>- </td>		-	-	-	-	-	-					i		i	i		0	0	100	0	0	i			-	-	-	-	-	-	-	-	-
Turkmenistan 2017 100 0 0 100 0 0 100 0 0 100 0 0 100 0 0 0 0 -<	-	i i		23	i		i	i			i	2016	26	i	i						-	i			-				-		-		-
Ukraine - 93 -<				0							-	-	-	-			-	-	-	-	-	1			-	-	-	-	-	-	_		
Uzbekistan - - - - - - - 2016 89 89 2016 -		-		-	-	-	-	-			i			-			-	-	93	-	-	i			-	-	-	-	-	-	-	-	?
UZDERISTAN -		-	-	-	-	-	-	-	-	-	-	1		-	-		-	-		-	-	1	-	-	-	-	-	-	-	-	· /	VO DA	
		-	-	-	-	-	-	-	-	-	i i	2016					07	~		00	-	i .			-	-		-	-	-	-		
			- riene: I	- Progra	-	- houseb	old dr	inking	- water	- sanita		nd hvg										-			- ata: D			- r Sanit	- ation :	- and Hy	giene	in Scho	

Sources: Population data on Hygiene: Progress on household drinking water, sanitation and hygiene 2000-2017: Special focus on inequalities, JMP, 2019; WASH in Schools data: Drinking Water, Sanitation and Hygiene in Schools

Global baseline report 2018, JMP, 2018; WASH in Health Care Facilities data: WASH in Health Care Facilities; global baseline report, JMP, 2019

Hygiene Baselines pre-COVID-19

Resources

WHO/UNICEF Technical Brief: Water, Sanitation, Hygiene and Waste Management for COVID-19

(A) Warld Health Organization	unicef
Water, sanitation, hygiene, for the COVID-19 virus Interim guidance 19 March 2020	and waste management
Sackprovert	1. CIMIL IT constitutes
This lateral guidance sugglimme he televisite prevention and protect (PC) documents has advantation WHO positions are not sensition and table are non- related transmission and the sensitivity of the sensitivity were real another protections and provides and before anti-place and trajectory of the sensitivity of the protection of the sensitivity of the protection. The protection of the sensitivity of the protection of hegican sensitivity of the sensitivity of the protection.	These are two mains ratio of historymenistic of the CDFO strutus, sequencing, and variants. It Requires (a sequence and the sequence of the sequence of the sequence of the sequence of the sequence of the sequence of the sequence was presenting, a coupling in our observed exposure on the sequence of the sequence of the Despites may also lead as archives when the views reveare variant, then, the introduct accounting of a selected individual case over an a sense of transmit transmit
conditions to monthly to protoching borner health during all distribution distances collocation anothering the COVED D1 conducted Transmig generation in communities, borner, address and/or metagement protochic in communities, borner, address metalization and barder user for distribution and heap preven- heams to-borner transmission of the COVED-121-state.	Approximately 2:10% of cases of confirmal COV dense primer to the faceboay, ¹⁴ and two endes the COVID-19 and RAN, Supports in the faced scatter COVID-19 pairsent, ¹⁴ Enterory, rely one study her call the COVIE-19 trunc have a cought and spectrum 7 here, here as reports of these tool transmission of COVIE-19 cours.
The user superior information concerning WASE and the COND-OF time is monutating better.	
 Instrumentary and a final space is not been structured and a space of the space of	1 Provide the second

This Technical Brief This Technical Brief is supplements existing written in particular for Infection, Prevention and water and sanitation Control (IPC) documents practitioners and proby referring to and sumviders and is regularly marizing WHO guidance updated. on water, sanitation and health care waste which is relevant for viruses (including coronaviruses).

Check for new updates from:

https://www.who.int/publications-detail/water-sanitation-hygieneand-waste-management-for-the-covid-19-virus-interim-guidance

UNICEF Hygiene Programming Guidance Note COVID-19 Emergency Response

	sunicef 60 to every field
COVID-19 Emergency Response	
UNICET Hyperie Programming Guidanza	Nole
Unserviceding Mygerie primities in the same	et all the COMB 15 submers
promotion campaign as part of a broader risk net meant to provide a campinhensive public prompts and questions to their about when or bahavior change trianventions in the context of	I to consider when planning and implementing a Tygin communication & community empagement strategy. Is to designing a behavior change compaging, but rath regigning with local governments and G4D colleagues of if this mere virus. The content is based or leasons have strated by based on the strategy comparison of general proportions.
19 subreak preparedness and response. The instituted in hygienic protocilion activities suries UNICEF CalD and WIASH colongene. (2) sho existence of matterial charmets, camp health/nattice/selocation promotion. In any so	officers at occurry officers working together on the Cou- e enter to where UNICEP WHERE and CR2 officers is by occurry and depends on (1) preserve and opposite engls of governeed systems: expectively initial to its regress and promotions activities (e.g., native presents, UNICEP UNICE) officers provide terminal input of initiatival togethe provide terminal information presents and present provide terminal information and the second together provide terminal input of initiatival together provide terminal input present provide terminal input in the second to present provide terminal input in the second to present provide terminal input in the second to present provide terminal input in the second terminal input in the second terminal terminal input in the second terminal input in the second terminal terminal terminal input in the second terminal terminal terminal terminal terminal input terminal terminal terminal terminal terminal terminal input terminal terminal terminal terminal terminal terminal input terminal termina
Please refer to aquestic documents for guiden	ce on Coxid-19 IPC programming in actools and MCP.
Essertial to know:	
Briefly, what is essential for hypiene promotion of transmission of COVID-19: respiratory on	practilizerans to incov to that there are bee main recitor d contact.
tand on surfaces where the vitus could remain-	fected person cought or dreeders. Displets may also statist and thus the investigate emissioneest of an remaining (contact innervisation). The tak of calching support to be low.
Important resources to read	
Just WHO-UNICEF INNErtworkial best	High (www.efs.ck)/whitedium-detailwater- sandatus hypere-and-water-nur-operant/se- poid-19
WHO websical guidance pages on PC	Man Awar and Arthropy Car Statements and proventies 20 Minute and galaxy and the proventies and costs of Minute Arthropy and the set of Arthropy and the set of Arthropy
INHO revised unline PC training	ingle ingenetic organises COVID-16-PC-EH
	tere and type of section. The education provided by evolve as
This long for star respectable depends a langered straining within	tere and type of sections. The estimation provided by evolve as

This Note is intended for WASH and C4D officers working together on the COVID-19 outbreak preparedness and response. It provides guidance on which aspects to consider when planning and implementing a hygiene promotion campaign as part of a broader risk communication & community engagement strategy. The content is based on lessons learnt regarding gaps in hygiene promotion during past public health emergencies and general programming.

Check for new updates from: https://washdata.org/monitoring/hygiene

JMP Core Questions to Strengthen National Monitoring of SDG 6.1 and 6.2 on Water, Sanitation and Hygiene through Household Surveys and Censuses, Education Monitoring Information Systems (EMIS) and Health Management Information Systems (HMIS)

JMP Core questions on water, sanitation and hygiene for household surveys



During the MDG period the JMP partnered with major international survey programmes to develop and standardize core questions and indicators for use in national household surveys and censuses which were the prime data sources for the JMP.

Since publication of the JMP core questions in 2006, international survey programmes have aligned their questionnaires and the core questions have been used extensively in national

Harmonizing approaches to monitoring WASH in Schools

Con questions and indicators formationing WASH in bio boole promit Goals Development Goals



As for households and health care facilities, the JMP has published core questions and indicators for monitoring WASH in Schools. These formed the basis for the 2018 report which set out definitions for the indicators and established global baselines. surveys and censuses around the world, leading to increased harmonization of national WASH data.

The indicators selected for monitoring the SDG WASH targets build on the established improved/unimproved facility type classification and introduce additional criteria, derived from the human rights to safe drinking water and sanitation, relating to the level of service provided. Since 2012, the JMP has been collaborating with the UNICEF Multiple Indicator Cluster Survey programme and other inter-national survey programmes to develop and test new questions that address the SDG criteria for service levels, including an innovative new module for water quality testing in household surveys.

WASH in Schools in the European Region

The issue of WASH in Schools has received increasing attention in the European Region, including in the Protocol on Water and Health. In 2016 two publications were published addressing the situation of water, sanitation and hygiene in schools in the pan-European region, and advocating policy makers to prioritize pupils' education, health and well-being. These were followed in 2019 with an information package for school staff and a practical tool for surveillance of WASH in schools.





Harmonizing approaches to monitoring WASH in Health Care Facilities

The **core indicators and questions in this guide** were developed by the Global Task Team for Monitoring WASH in Health Care Facilities (HCF), convened by the WHO/UNICEF Joint Monitoring Programme for Water Supply, Sanitation and Hygiene (JMP), and working under the auspices of the Global Action Plan on WASH in HCF. They are derived from current global normative documents, national standards and regulations, questions that have been used in facility assessment surveys and censuses, and the normative criteria of the human rights to water and sanitation: accessibility, availability, quality and acceptability.

National estimates can be derived from **facility-based surveys** that collect data via interviews and observations by trained enumerators, as well as routine administrative reporting systems filled out by health care workers and managers (e.g. Health Management Information Systems [HMIS]). The core questions are intended to be:

- 1. applicable for use in different types of data collection mechanisms
- 2. relevant in all countries and settings,
- 3. focused on the minimum criteria for provision of basic WASH services in HCF.

For countries where the minimum criteria for basic WASH services are not aspirational and monitoring systems have the capacity for additional questions, the core questions can be supplemented with additional questions from a list of possible topics provided in Annex A of the guide. This document:

- describes why it is important to adopt a harmonized set of core questions for monitoring WASH in HCF;
- presents core indicator definitions for "basic" WASH services in HCF and associated service ladders;
- introduces core questions to support harmonized data collection to monitor WASH in HCF;
- provides an example of incorporating the core questions in national questionnaires (e.g. HMIS);
- presents examples of data analysis and tabulation to calculate coverage of "basic" WASH services in HCF; and
- suggests topics that could be used in detailed assessments that go beyond the minimum set of basic service indicators.

Download these and other JMP reports from www.washdata.org/reports

Reports from the WHO European region are available at <u>http://www.euro.who.int/en/</u> health-topics/environment-and-health/water-and-sanitation/schools-and-health-facilities